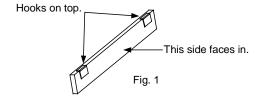
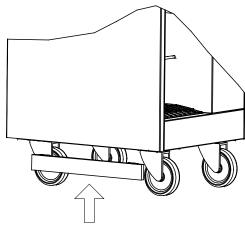
SinBaD II BASKET RACK ACCESSORY KIT 826-1592 INSTALLATION INSTRUCTIONS





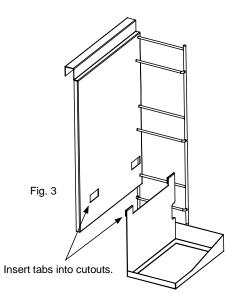
Lift weight straight up until hooks snap into place.

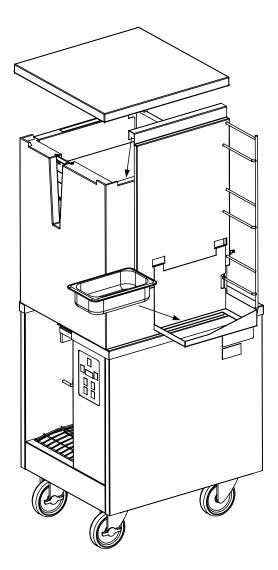
Fig. 2

Kit Components

Counter Weight 823-2964 Hanger Assembly 823-2953 Drip Pan Holder 824-0805 Drip Pan 816-0416

- 1. Position the counter weight under the left side of the unit with the hooks facing inboard and up (see Fig. 1). Slip the weight straight up into the opening at the bottom of the left side panel and lift upward until the hooks snap into place (Fig 2).
- 2. Hook the tabs of the drip pan holder into the cutouts on hanger assembly (Fig 3).
- 3. Remove hopper lid and hang basket rack assembly over edge of hopper. Replace hopper lid.
- 4. Place drip pan in drip pan holder.





819-5781 03/00